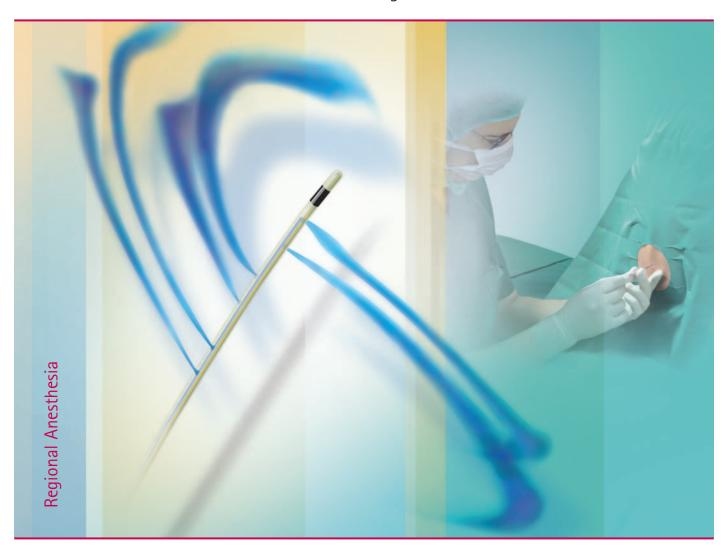
# Perifix® ONE

The outstanding Regional Anesthesia catheter



B. Braun Regional Anesthesia – eXpect more



### The number ONE is yellow

B. Braun has merged knowledge from several decades of experience in regional anesthesia catheter technology into a unique new product: Perifix® ONE

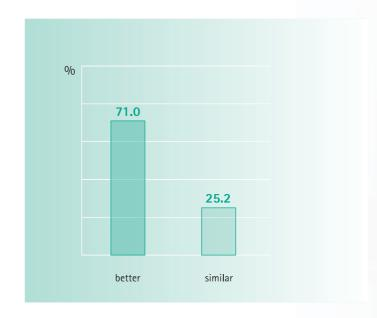
The innovative yellow Perifix® ONE stands for a distinct improvement in patient comfort as well as in safety and reliability of nerve blocks. This innovation is based on the novel tip configuration and leading edge extrusion technology of the catheter body.

Exclusive atraumatic Ø 0.6 mm + tip form tapered tip design: diameter is reduced over the distal 40 mm of laser drilled micro-holes Scale 10:1 Three yellow stripes Ø 0.84 mm Unique

> co-extrusion technology

#### Excellent clinical experience

Perifix® ONE was tested in 12 countries. A total of 2055 Perifix® ONE catheters was rated under routine clinical conditions in comparison to the currently used epidural catheter. The diagram impressively demonstrates the superiority of the unique Perifix® ONE concept and in particular its innovative tip design.



B. Braun Regional Anesthesia –
B. Braun Regional Anesthesia –
eXpect more
eXpect more

## User benefits

- High success rates and fewer complications, easy and safe to place
- Complete blocks through perfect spread
- Increased safety, no confusion with other infusion lines



## The number ONE is yellow

B. Braun has merged knowledge from several decades of experience in regional anesthesia catheter technology into a unique new product: Perifix® ONE

The innovative yellow Perifix® ONE stands for a distinct improvement in patient comfort as well as in safety and reliability of nerve blocks. This innovation is based on the novel tip configuration and leading edge extrusion technology of the catheter body.

## High success rates

A tangibly easier and less traumatic catheter insertion is the most remarkable feature of Perifix® ONE. At the same time the risk of vessel damage and paresthesia is significantly reduced (see figures 1-3).

#### Perifix® ONE in lab ...

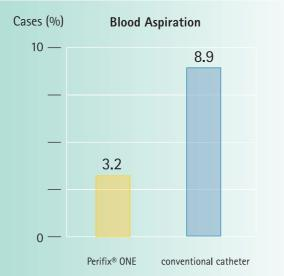
Exclusive atraumatic

technology



There is minor deflection of the membrane (which mimicks the dura) when the Perifix® ONE catheter is advanced.

# and in clinical practice



of the membrane when a con-

There is significant deflection The clinical trial comparing Perifix® ONE with a conventional Perifix® catheter demonstrates a 64% reduction of vascular cannulation (Fig. 3) and a ventional catheter is advanced. 22% reduction in spontaneous paresthesia using Perifix® ONE.

## Increased safety:

Three yellow stripes clearly identify Perifix® ONE as a Regional Anesthesia line.

Complete blocks

Three pairs of lateral micro-holes in an optimal spatial configuration are engineered using the latest laser technology. These microholes guarantee for a perfect spread of the anesthetic drug.



This new catheter smartly combines opposed characteristics: A polyamide core provides the ideal stiffness for catheter insertion. An outer polyurethane layer cares for the desired softness for placement inside the body.

